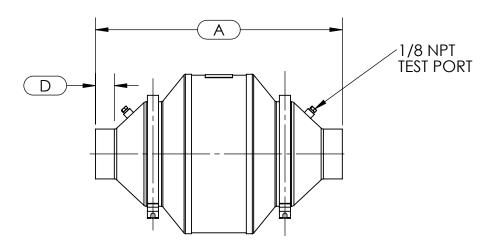
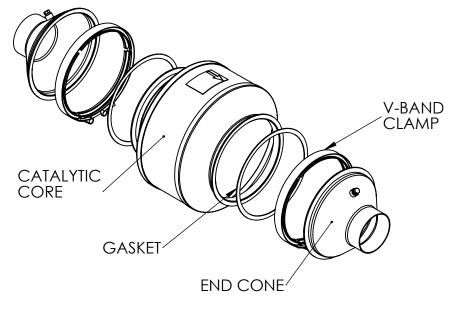
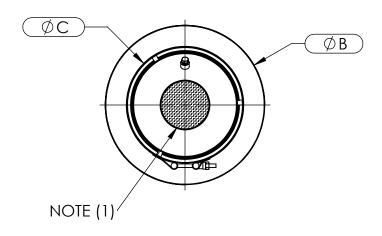
NOTES:

- (1) INLET AND OUTLET DIAM ARE AVAILABLE IN 2.50,2.75,3.00",3.5",4.0",4.50",5.00" AND 6.00"ID OTHER SIZES IN IMPERIAL, METRIC, NPT PIPE AND ANSI FLANGES ARE AVAILABLE UPON REQUEST.
- (2) FINISH: FLAT BLACK







MODEL	HP	Α	Ø B	ØC	D
10SXC-F	191-265 HP	18.00	10.00	8.56	1.25
12SXC-F	266-335 HP	18.00	11.60	8.56	1.25
14SXC-F	336-450 HP	20.8	13.00	8.56	1.25
16SXC-F	451-640 HP	20.8	15.00	8.56	1.25

CATALYTIC EXHAUST PRODUCTS LIMITED

30 INTERMODEL DR, #19-22, BRAMPTON, ON TEL:(905)-799-9770 FAX:(905)-799-9771

_		-					
	TOLERANCES ARE AS FOLLOWS UNLESS NOTED OTHERWISE: 1 DEC PLACE ±.015		M	ODEL 10SXC-F TO 16SXC-F			
	2 DEC PLACES ±.010 3 DEC PLACES ±.005						
	DRAWN BY: Mike.B	B	DWG.	NO. 10SXC-F_16S	SXC-F	REV	
	ISSUED:05/10/2006	SCALE:N/A		WEIGHT:	SHEET 1 OF	1	

5 4 2